Provider Solvency Quarterly Update

February 5, 2020

Michelle Yamanaka
Supervising Examiner, Office of Financial Review





Risk Bearing Organization (RBO) Financial Reporting as of 9/30/19

185 Risk Bearing Organizations are required to file survey reports:

Annually – 14 RBOs filed Annual Survey Reports Quarterly:

- 128 RBOs file Quarterly Survey Reports
- 57 RBOs file Compliance Statements

Monthly - 6 RBOs file monthly financial statements



Status of Risk Bearing Organizations

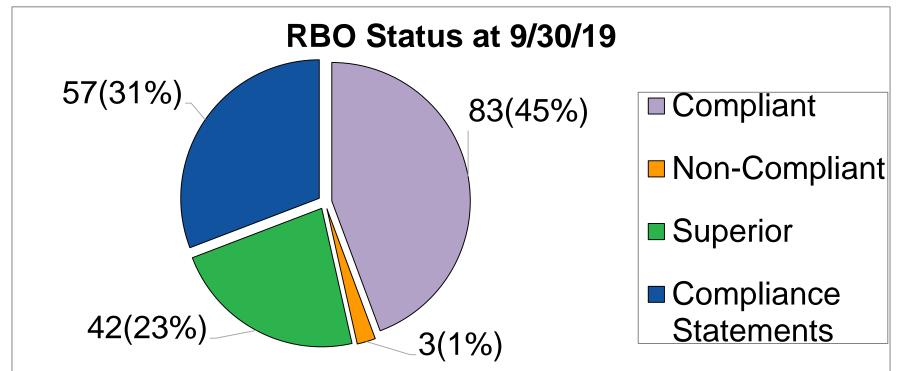
	12/31/18	3/31/19	6/30/19	9/30/19
Superior	29	31	44	42
Compliant	90	89	78	83
Non-Compliant	8	10	7	3
Compliance Statements	57	57	59	57
Total	184	187	188	185







Risk Bearing Organizations at 9/30/19







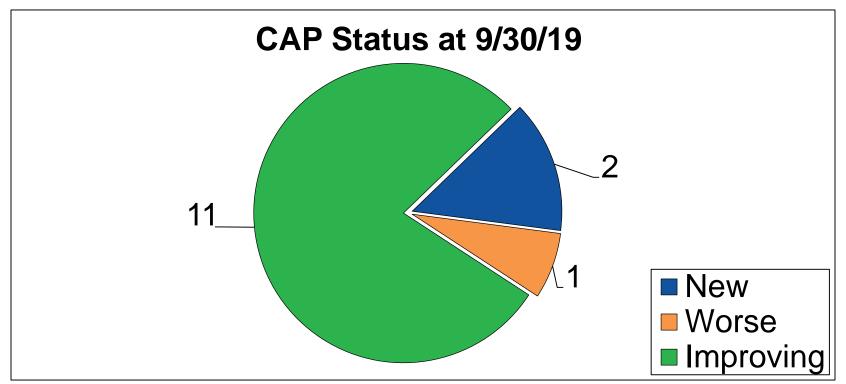
Status of Corrective Action Plans by RBO

	12/31/18	3/31/19	6/30/19	9/30/19
New	4	8	3	2
Improving	14	7	13	11
Worse	3	4	1	1
Total	21	19	17	14





Corrective Action Plans at 9/30/19







CAP Review Summary as of 9/30/19

- 14 Corrective Action Plans (CAP):
 - 7 CAP are Approved
 - 7 CAPs are In Review



Top 20 RBOs with Greater than 50% Estimated Medi-Cal Lives

	Total Medi-Cal Enrollment	# of RBOs
CAP	346,000	3
Monitor Closely	591,000	4
No Financial Concerns	1,818,000	13
Total	2,755,000	20



HealthHelp.ca.gov

Managed 8
Health Care

Remaining RBOs with Medi-Cal Lives

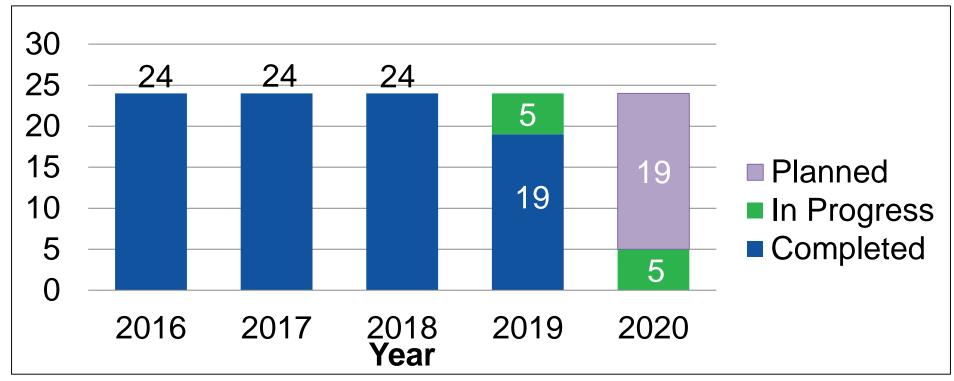
	Total Medi-Cal Enrollment	# of RBOs
CAP	83,000	4
Monitor Closely	98,000	4
No Financial Concerns	794,000	61
Total	975,000	69







Number of RBO Audits







Questions



