2018 Dental Medical Loss Ratio (MLR) Summary





Table of Contents

		Page Number
<u>Tables</u>		
Table 1	Dental Health Plans – Individual Market	2
Table 2	Dental Health Plans – Small Group Market	3
Table 3	Dental Health Plans – Large Group Market	4
Chart 1	Dental Health Plans – DHMO Individual Market MLR from 2016 to 2018	5
Chart 2	Dental Health Plans – DHMO Small Group Market MLR from 2016 to 2018	6
Chart 3	Dental Health Plans – DHMO Large Group Market MLR from 2016 to 2018	7
Chart 4	Dental Health Plans – DPPO Individual Market MLR from 2016 to 2018	8
Chart 5	Dental Health Plans – DPPO Small Group Market MLR from 2016 to 2018	9
Chart 6	Dental Health Plans – DPPO Large Group Market MLR from 2016 to 2018	10

<u>Table 1: Dental Health Plans – Individual Market</u>

Plan Name	DHMO MLR	DHMO Enrollment	DPPO MLR	DPPO Enrollment
Access Dental Plan	49.4%	12,967		
Anthem Blue Cross	54.1%	12,853		
Blue Shield of California	75.2%	22,440	74.0%	64,346
California Dental Network, Inc.	47.2%	38,139		
Cigna Dental Health of California, Inc.	33.3%	450		
Consumer Health, Inc.	86.5%	12,872		
Delta Dental of California	64.1%	199,863	61.2%	45,452
Dental Benefit Providers of California, Inc.	74.8%	13,377		
Dental Health Services	34.4%	15,392		
Golden West Health Plan, Inc.	67.9%	4,072		
Liberty Dental Plan of California, Inc.	24.9%	22,184		
SafeGuard Health Plans, Inc.	38.8%	20,384		
Starmount Managed Dental of California, Inc. ¹	14.1%	2,900		
United Concordia Dental Plans of California, Inc.	62.3%	287		
Western Dental Services, Inc.	69.3%	96,602		
Weighted Average MLR by Enrollment	60.4%		68.7%	

¹ Formerly known as Jaimini Health, Inc.

<u>Table 2: Dental Health Plans – Small Group Market</u>

Plan Name	DHMO MLR	DHMO Enrollment	DPPO MLR	DPPO Enrollment
Access Dental Plan	65.1%	14,422		
Aetna Dental of California Inc.	50.3%	3,121		
Anthem Blue Cross	52.6%	17,777		
Blue Shield of California	78.3%	22,338	65.2%	88,539
California Dental Network, Inc.	45.3%	29,086		
Cigna Dental Health of California, Inc.	57.5%	3,823		
Consumer Health, Inc.	87.9%	7,831		
Dedicated Dental Systems, Inc.	53.6%	654		
Delta Dental of California	49.9%	78,981	60.6%	361,056
Dental Benefit Providers of California, Inc.	56.3%	35,486		
Dental Health Services	53.8%	4,843	73.7%	1,337
Golden West Health Plan, Inc.	34.0%	9,894		
Liberty Dental Plan of California, Inc.	38.3%	25,452		
Managed Dental Care	61.5%	81,269		
SafeGuard Health Plans, Inc.	41.9%	66,952		
Starmount Managed Dental of California, Inc.	66.9%	2,259		
UDC Dental California, Inc.	49.6%	10,587		
United Concordia Dental Plans of California, Inc.	48.7%	17,650		
Western Dental Services, Inc.	60.4%	1,879		
Weighted Average MLR by Enrollment	53.0%		61.5%	

<u>Table 3: Dental Health Plans – Large Group Market</u>

Plan Name	DHMO MLR	DHMO Enrollment	DPPO MLR	DPPO Enrollment
Access Dental Plan	64.5%	20,114		
Aetna Dental of California Inc.	73.0%	143,214		
Anthem Blue Cross	70.8%	94,310		
Blue Shield of California	49.6%	13,940	81.9%	25,308
California Dental Network, Inc.	45.3%	4,735		
Cigna Dental Health of California, Inc.	59.0%	200,086		
Delta Dental of California	68.4%	732,301	88.2%	2,792,840
Dental Benefit Providers of California, Inc.	76.8%	112,739		
Dental Health Services	45.3%	71,858	57.2%	5,543
Liberty Dental Plan of California, Inc.	58.9%	109,621		
Managed Dental Care	59.9%	40,926		
SafeGuard Health Plans, Inc.	60.4%	184,195		
UDC Dental California, Inc.	51.7%	31,424		
United Concordia Dental Plans of California, Inc.	66.6%	90,318		
Western Dental Services, Inc.	66.3%	45,467		
Weighted Average MLR by Enrollment	65.3%		88.0%	

<u>Chart 1: Dental Health Plans – DHMO Individual Market MLR from 2016 to 2018</u>

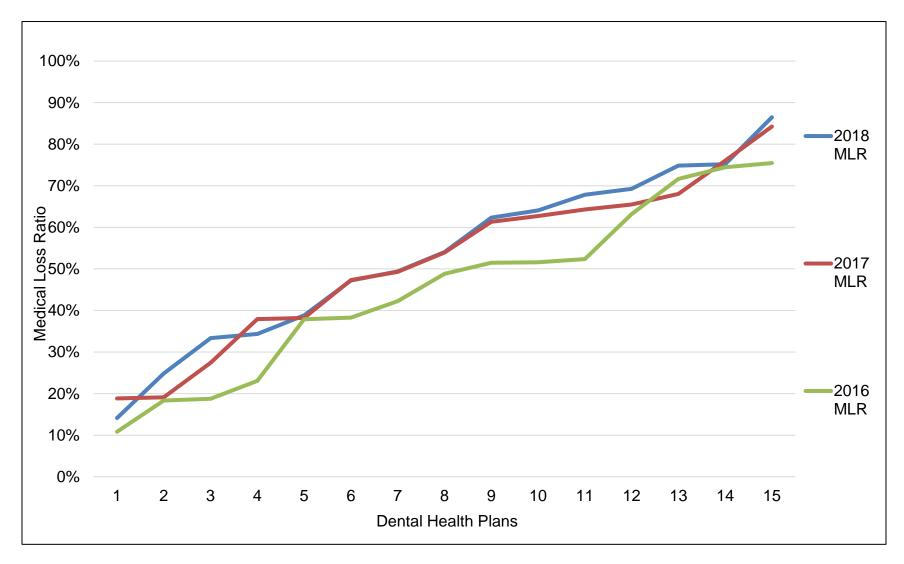
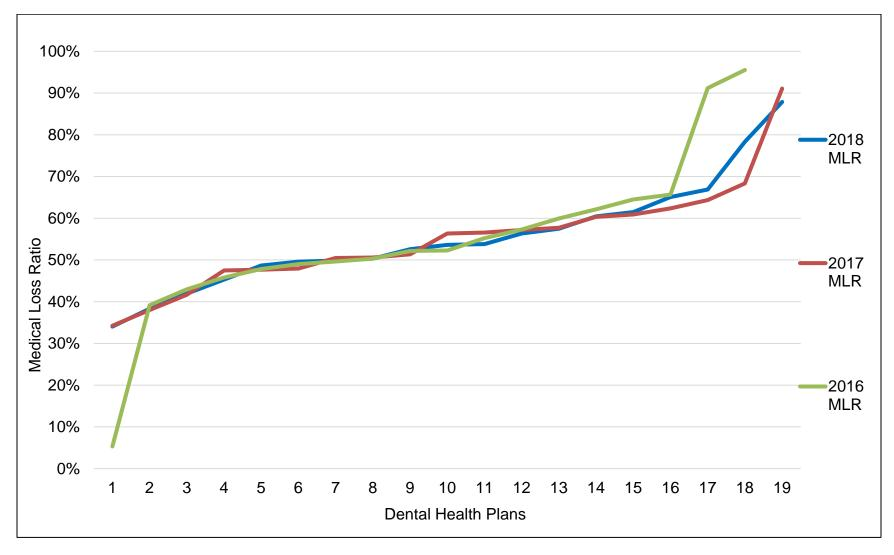
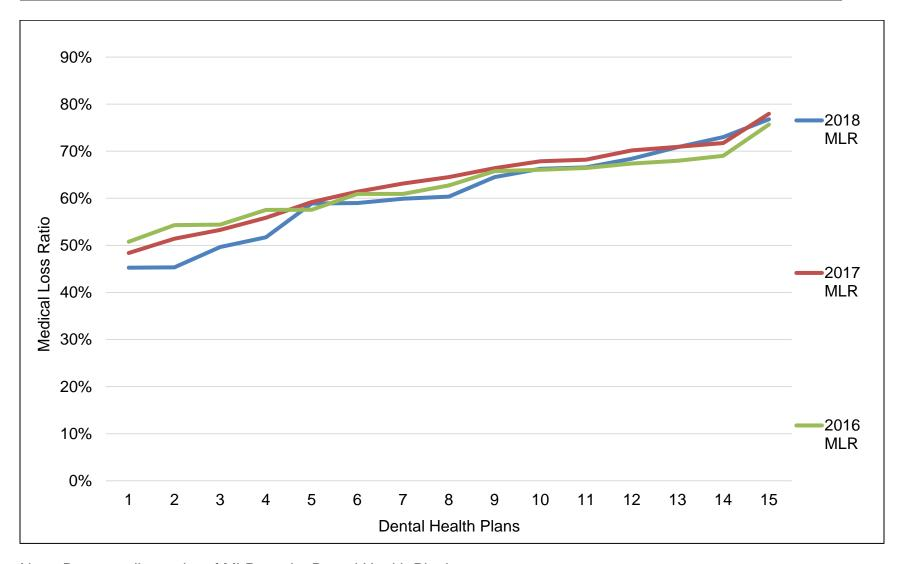


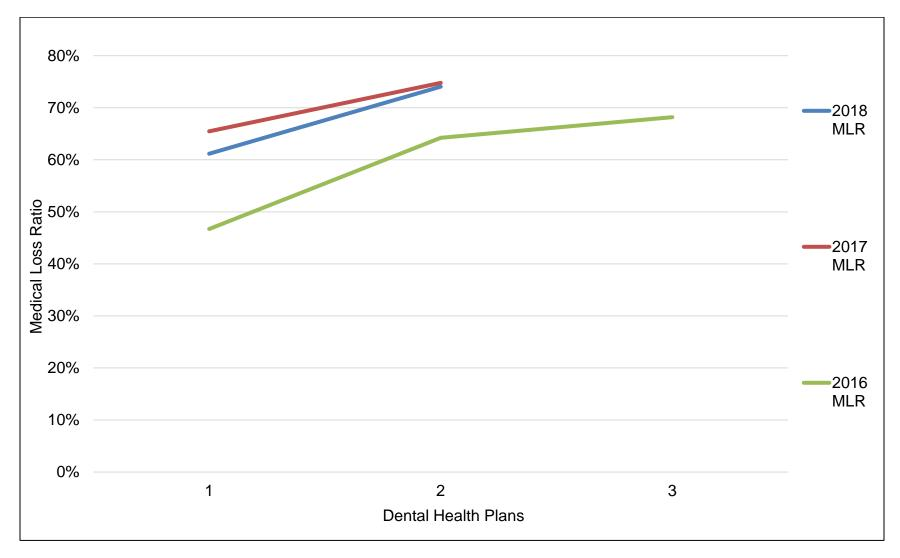
Chart 2: Dental Health Plans – DHMO Small Group Market MLR from 2016 to 2018



<u>Chart 3: Dental Health Plans – DHMO Large Group Market MLR from 2016 to 2018</u>



<u>Chart 4: Dental Health Plans – DPPO Individual Market MLR from 2016 to 2018</u>



<u>Chart 5: Dental Health Plans – DPPO Small Group Market MLR from 2016 to 2018</u>

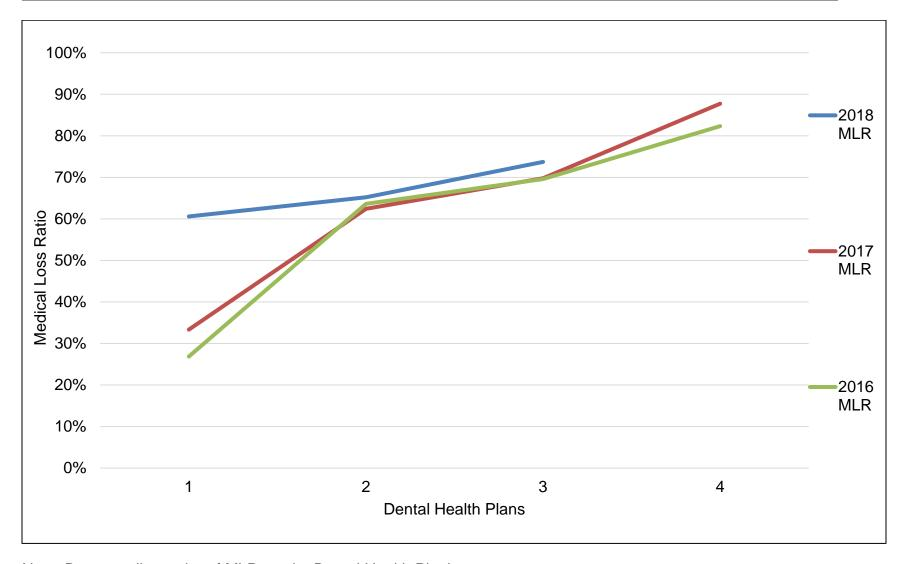


Chart 6: Dental Health Plans – DPPO Large Group Market MLR from 2016 to 2018

